

### **Product Name:**

12" LED Panel Light

LS26-PR12"-24W-3CCT

# **Product Specification**

Light source: SMD2835 LED

LED Quantity: 112x2

Voltage/ Frequency: 120V AC/60Hz

Power: 24W Lumens:1680lm CCT: 3CCT Switch (3000K/4000K/5000K)

PF: ≥0.9 CRI: >90

Lifetime: 50000 hours Beam Angle: 110° Dimmable: Yes







#### **Features**

12 inch Round Slim Surface Mount.

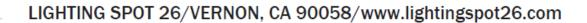
Indoor use only.

Suitable for damp locations.

This device is not intended for use with emergency exits.

Product	COLOR	CCT	VOLTAGE	WATT	LUMEN	EFFICIENT	Beam
Code						CY	Angle
LS26-PR12	WHITE	3CCT	120V	24W	1680lm	70lm/w	110°
"-24W-3CC	"-24W-3CC (3000K/4000						
Т		K/5000K)					

	BOX SIZE	Units per case	Package dimensions	Shipping Weight
LS26-PR12"-2 4W-3CCT	307*296*42MM	10PCS/Carton	445*325*315MM	11.6KG





### Warning

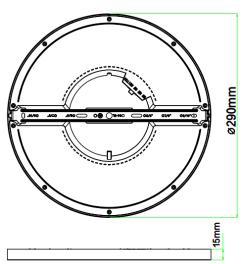
Switch off the power before replacing down light.

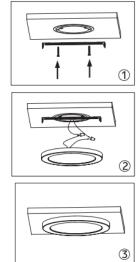
All goods will be guaranteed for 3 years in normal use from date of original purchase.

Improper use (wrong voltage, wrong power supply, wrong dimmer etc) will not be guaranteed.

For quality problem, we will send free replacements for bulbs or other spare parts as requested together with next order.

For damaged goods, you need to inform us within three days after receiving the goods. We will send you replacement spare parts (bulbs) or help to claim from the forwarder.





Step1: Fix the installation bracket

Step2: Connecting the wire

Step3: Press the light to fit the bracket

Size: 290X15 MM / 11.4X0.61Inch

## **Product Applications**



